Starting Small, Gaining Big: The Accessible Syllabus Project

Pari Bhatt, Senior Instructional Designer



Session Objectives

- Tell our story of a small project and big gains
- Describe our process, pitfalls, lessons learnt
- Share insights, resources, and growth





A Tale of Two Entities

- TBR
 - Tennessee Board of Regents
 - Vehicle for HigherEd access
 - 18 Board Members
 - 46 institutions
 - 95 counties
 - 200,000 students



APSU

- Austin Peay State University
- The "Govs"
- Fall 17 + Spring 18
 - 798 instructors
 - 1,782 courses
 - 5765 sections
 - 11,533 students





Once Upon a Time...


- In a galaxy far, far away
- TBR implemented a noble and firm directive
- improve accessibility in ALL courses or
- (dot dot dot ...)





The Process @ APSU Headquarters


- 3 brave soldiers brainstormed & strategized
- Created targeted accessible syllabus training
- Trained the entire University
- Result: 100% compliance levels
- Worked happily ever after!





What Really Happened

- √ 3 brave soldiers brainstormed & strategized
- ✓ Created targeted accessible syllabus training
- Trained the entire University
- × Result: 100% compliance levels
- ✓ Working happily enough ☺





Birthing the Training

- Distance Ed + Disability Services + Library Services
- 3 IDs brainstormed & strategized
- Razor-sharp focus
 - Syllabus only first-touch document
 - MS Word only pdf, html, other
 - Paired presentations walk & talk
 - Automatic tools instant gratification





Our Beautiful Baby Training

- 8 Key Steps to...
- Accessible Syllabus!



- 3 Resources
 - Checklist
 - Template
 - Presentation

Steps to an Accessible Syllabus

- 1. Include Accessibility Statement in Syllabus
- 2. Format Fonts & Colors Appropriately
- 3. Format Syllabus Using Headings & Styles
- 4. Accessible Images with Alt-text Descriptions
- 5. Accessible & Meaningful Links
- 6. Accessible Tables with Alt-text & Header Row
- 7. Audit Your Syllabus with Built-in Tools
- 8. Save & Share as Accessible PDF



Activity – Self Evaluation

- Accessible Syllabus Checklist
 - ✓I have this correct already, winning! ©
 - × I have this wrong for sure, busted! ☺
 - ? I don't know, help! 😐



Sharing Our Beautiful Training

- Multiple sessions/week
- 1 hour classroom training
- Step-by-step thru sample syllabus
- 3 take-home instructor resources
 - Accessible Syllabus Checklist
 - Accessible Syllabus Template
 - Accessible Syllabus PowerPoint





Challenges



Strategies

- Multiple sessions/week
- Low awareness
- Low attendance
- (In)Tangible takeaway
- Double training
- Remote/adjuncts left out

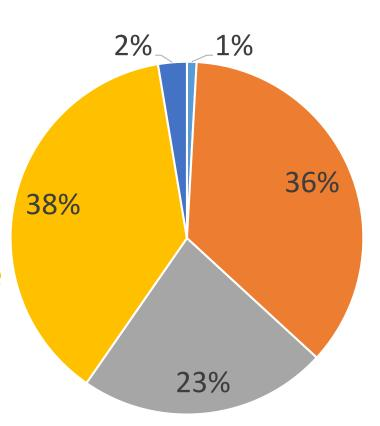
- Chairs/Deans involved by DE, ODS, & Library
- Go where they are depts.
- BYOS tangible takeaway in one session
- Online Training Series &
 Certificate of Completion



Pre Training Survey @ ADA

1. Current understanding of ADA

- a) Never heard of ADA 🕾
- b) Aware of ADA / don't know what's required
- c) Aware of requirements / not implementation
- d) Aware of requirements and implemented some
- e) I am an ADA/UDL superstar! ©

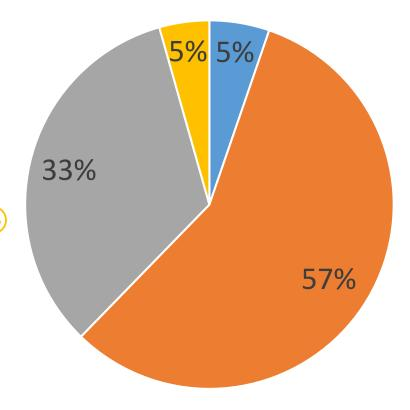




Pre Training Survey @ ADA

2. Comfort level with making revisions based on ADA


- a) Not comfortable 😊
- b) Willing to revise if I knew what to revise
- c) Already revised some things based on ADA
- d) Developed an accessible course proactively ©





Key Training Strategies

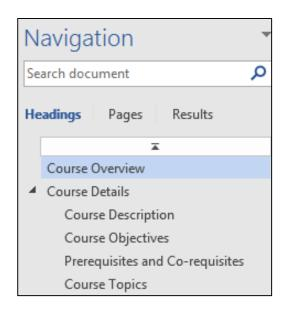
- Start small & easy
- Build empathy
- Leverage automatic tools
 - Navigation Pane / Accessibility Checker
- Capitalize instant gratification
- Fix a sample inaccessible syllabus
- Stick around for help



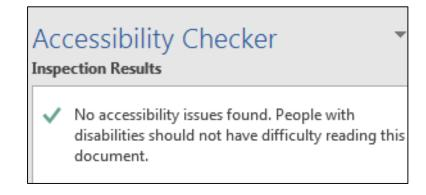


Top Errors

- No Headings
 - Navigation Pane



- Extra Spaces
 - Accessibility Checker





Activity – Leveraging Tools in Word

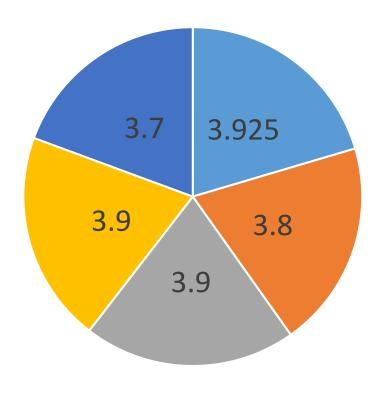
- Navigation Pane
 - View > Navigation Pane >
 Ensure Check
 - Verify document structure
 - Create headings and subheadings (toc)

- Accessibility Checker
 - File > Info > Check for Issues > Check Accessibility
 - Check document accessibility
 - Lists errors, warnings, tips and "how to fix" guides



Post Training Feedback

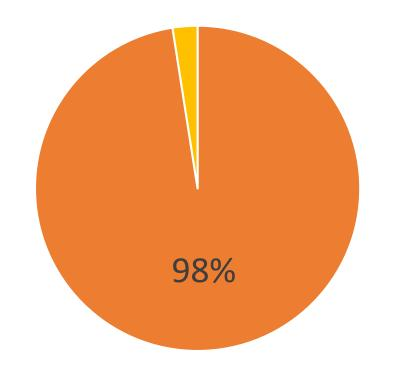
- 1. Mastery of subject (3.925)
- 2. Ability to communicate (3.8)
- 3. Attitude towards subject (3.9)
- 4. Overall performance (3.9)
- 5. Overall learning experience (3.7)



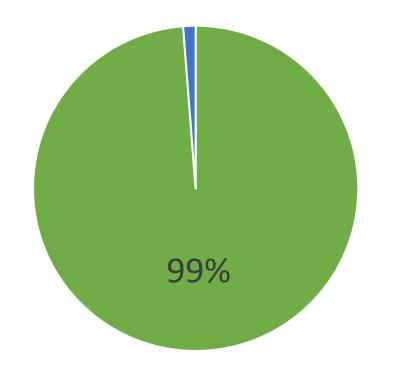


Post Training Feedback

Met Your Expectations?



• Recommend to Peers?





Post Training Feedback

- Very helpful. Using actual inaccessible examples to 'fix' problems invaluable.
- Would be nice if a student explain to faculty their likes/dislikes and examples of issues for students.
- Specific and included vivid details to illustrate points.
- Look up LATEX accessibility issues.
- I feel confident that I can now make the required changes.



Compliance Levels - Overall

Fall 2016

- 193 faculty trained
- 1624 syllabi reviewed
- 600 fully accessible

Spring 2017

- 272 faculty trained
- 1525 syllabi reviewed
- 1157 fully accessible

37%



76%



Compliance Levels – Department/Programs

- Spring 2017
 - 10 @ 100%
 - 9 @ 85-99%
 - 9 @ 50-84%
 - 5 < 50%






What's Next?

- Continue mobile training
- Focus on <50% departments/programs
- Add more formats / systems
- Identify & train for the-next-small-thing!





Thank you – Remember, start small, gain big!



- Accessible Syllabus Training
 - www.apsu.edu/online/accessible -syllabus

- Pari Bhatt
 - bhattp@apsu.edu

