Treasure Hunt for Middle School Success

Idaho Digital Learning Alliance



Our Speakers





Course Development Specialist

Brenna

Doherty

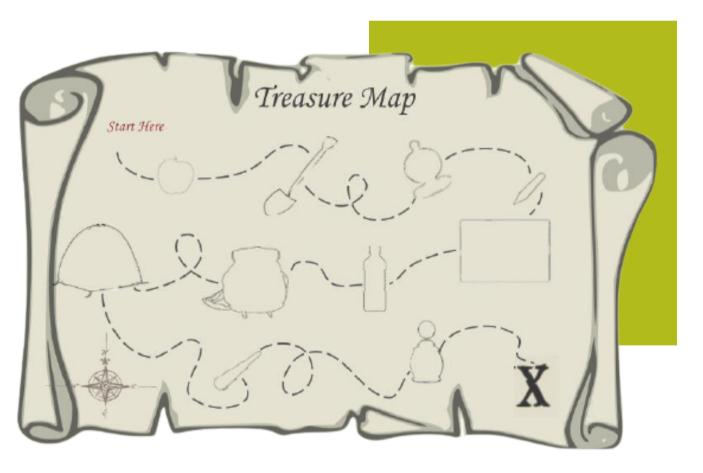




Purpose and Goals

Purpose: Explore sections of an example middle school introduction unit in order to gain strategies and ideas related to learner interactives and instructional materials.

- Apply one or more new strategies to your online course.
- Apply QM Standards in an online student orientation template.
- Discuss and share ideas on how to incorporate active learning in course development.



What is a Middle School Introduction Unit?



- not confident in navigating an online course
- online orientation is boring
- overwhelmed by content and expectations



- teach students how to navigate the course platform in a fun and engaging way
- increase confidence and success through content review of the previous grade





Ellen and Nadia Need Your Help!



map inside.



Ellen and Nadia are middle school students who are enrolled in their first online IDLA course. As they are about to start Unit 1, they notice a glass bottle with what looks like a

The Treasure Map





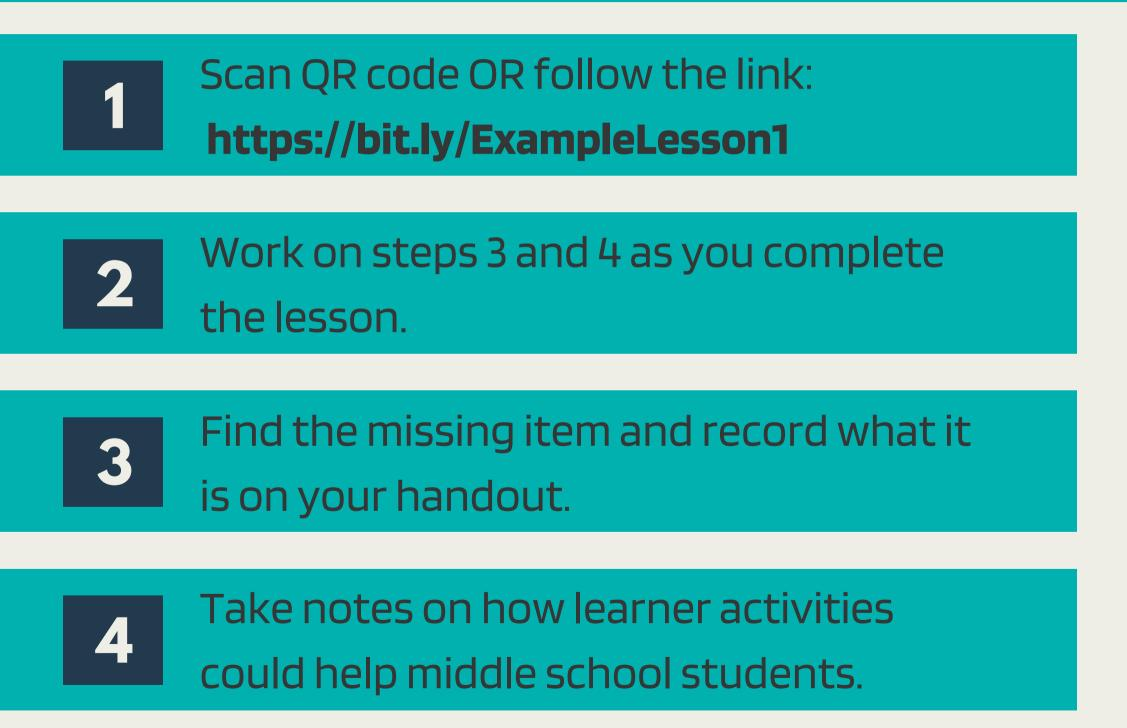


QM Standard 5 - Learning Activities and Learner Interaction: Learning activities facilitate and support learner interaction and

Learning activities facilitate and support learned engagement.




Explore Example Lesson 1





Example Lesson 1: Learning Activities and Interactions





Example Lesson 1: Learning Activities and Interactions



Page: Earning Points



Page: Earning Pointsend of the interactive



Any Page that starts with:

- Review
- Practice
- Activity

All pages calculate a score All activities have unlimited attempts



Treasure Map with Ellen and Nadia

Points on Activities with Unlimited Attempts

Reflection: Learner Activities and Interactions

What ideas, strategies, or information could apply to your organization?





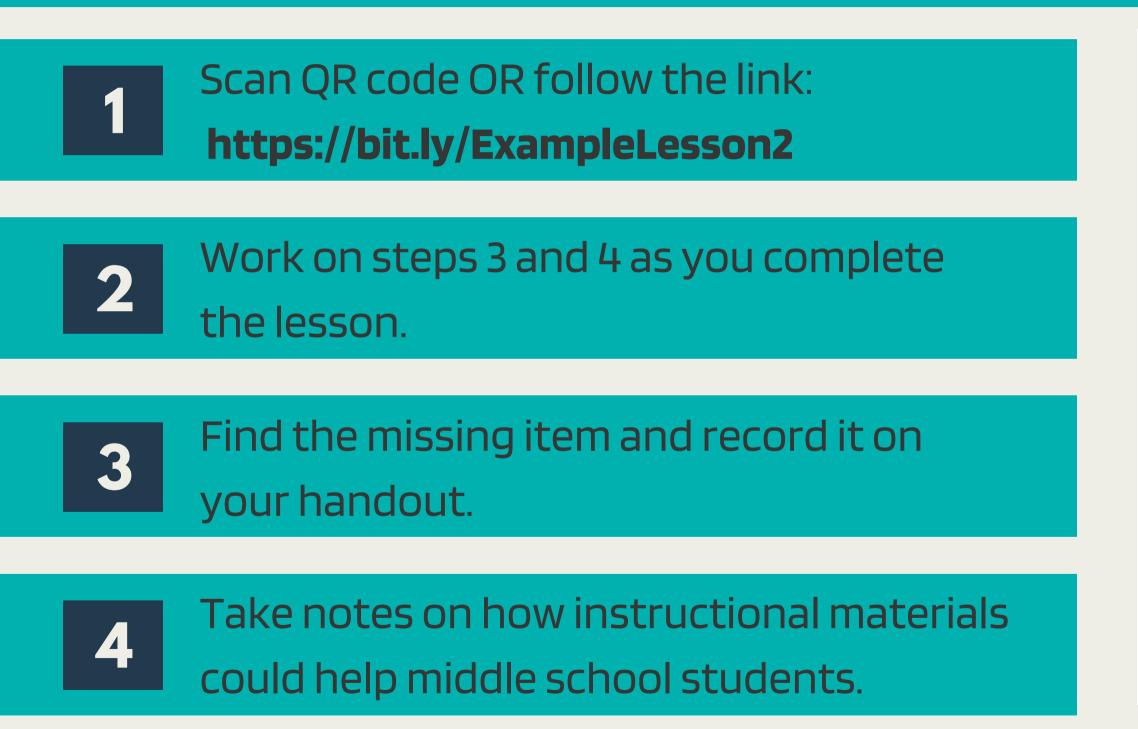


QM Standard 4 - Instructional Materials:

Instructional materials enable learners to achieve stated learning objectives or competencies.



Explore Example Lesson 2





Example Lesson 2: Instructional Materials





Example Lesson 2: Instructional Materials

Chunked Course Navigation Content

Page: Late Work and Due Dates

Scaffolded Content/Review

Pages with the word "Review"

Course Policies

Page: Late Work and Due Dates

R

The Bitmoji characters were designed by considering diverse student backgrounds and perspectives



Relatable Characters

Reflection: Instructional Materials

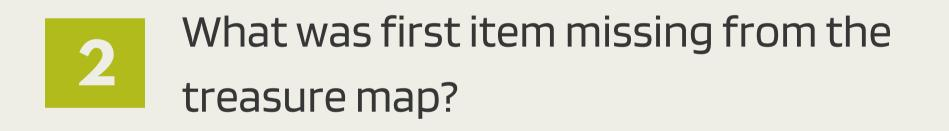
What ideas, strategies, or information could apply to your organization?





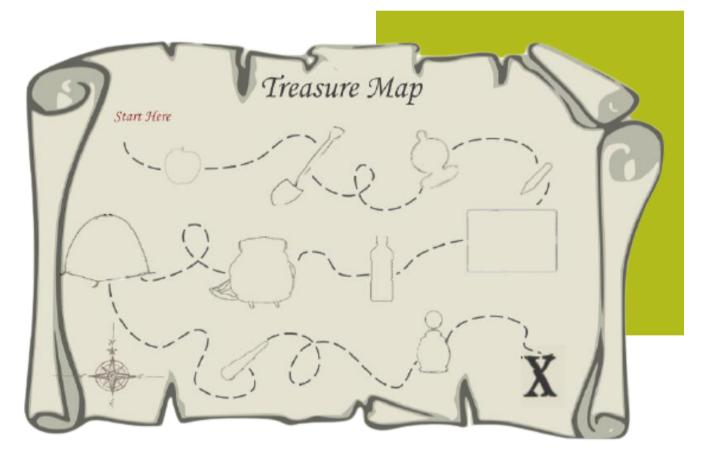
Discover the Treasure







What was the second item missing from the treasure map?



Discover the Treasure

You have discovered the buried treasure!

To View the Unit 1 Content

Refer to the Schoology Instructions on your Handout



Audience Q&A

If you have any questions, you are welcome to ask!

Thank You!



