# Navigating the Complexities of Assessing Learning Outcomes in Multi-Campus Online Programs

Kristoffer Rees, Ph.D.

Office of Online Education (OOE)
Office of Collaborative Academic Programs (OCAP)

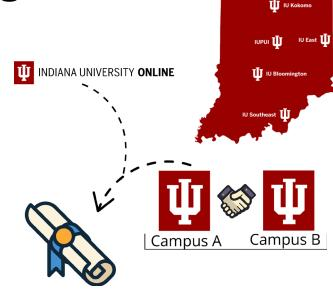
QM Connect 2023



## What is a Collaborative Program?

2 (or more) IU campuses agree to combine their resources to offer a collaborative degree

IU Office of Online Education (OOE) offers the support staff to facilitate the management of the degree program through the Office of Collaborative Academic Programs (OCAP)



IU South Bend




## What Does OCAP Do?





Coordinating teaching schedules across campuses

Prerequisites and degree requirements



OCAP contains two main support functions:
Curriculum and Assessment

The Faculty Committees, comprising of representatives from each participating campus, maintain control of the degree programs



## Your Turn

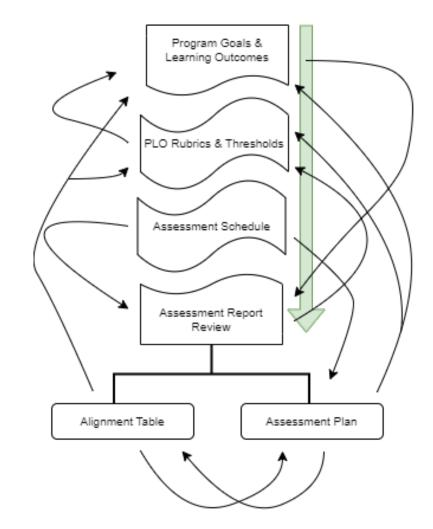
• How is your organization/institution structured?

Who leads program assessment?

Participant Interaction Q&A



## OCAP Assessment Process





#### alignment Table Cave

You must traverse through Alignment Table Cape to proceed along the journey. Trying to reach Report Pointe any other way will leave you tost and stranded.



#### Course Listing Pass

Travel through Course Listing Pass, but beware! The rocks in this pass are treacherous and prone to shifting without warning!



#### Culture River

Carefully cross Culture River. It is a difficult and trying path to take, as 7 different sources feed into this river.

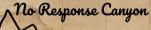


#### Outcomes Range

As you travel further into the island, you will find the mountain range: Outcomes Range. This path is dense with many peaks, but the road is less perilous.

## Multi-Campus Isle

Beware leaving the mountain range, it is easy to lake a wrong turn into No Response Canyon! Getting lost here may delay your journey for weeks!











#### Schedule Rock

The treacherous iste of Schedule Rock! Aboid getting trapped on this landmass because getting off again is tricky and may involve extra diplomacy with the locals.



#### Reflection Ridge

After leaving the Outcomes Range, take a breather on Reflection Ridge. If you are there at the right time, the sun will guide you toward your next location without fail.



### Compile Oasis

Once arriving at Compile Oasis, take a moment to gather your strength and ensure you have all that you need for the journey ahead.



#### Review Forest

The treeline of Review Forest is a welcome sight after the long journey. You have just to cross the small forest to reach Report Pointe! They say that the trees in this forest may have uplifted roots that might slow you down. Watch your step.

## Hazard: Schedule Rock



## 🗟 Schedule Rock

The treacherous isle of Schedule Rock! Avoid getting trapped on this landmass because getting off again is tricky and may involve extra diplomacy with the locals.







## First Leg – Background Forest



You must traverse through Alignment Table Cave to proceed along the journey. Trying to reach Report Pointe any other way will leave you lost and stranded.

## Course Listing Pass

Travel through Course Listing Pass. but beware! The rocks in this pass are treacherous and prone to shifting without warning!



Carefully cross Culture River. It is a difficult and trying path to take, as 7 different sources feed into this river.







## Second Leg – Outcomes Mountain Range and Cliffs



## Outcomes Range

As you travel further into the island, you will find the mountain range: Outcomes Range. This path is dense with many peaks, but the road is less perilous.



## Reflection Ridge

After leaving the Outcomes Range, take a breather on Reflection Ridge. If you are there at the right time, the sun will guide you toward your next location without fail.








## **Hazard: No Response Canyon**



Beware leaving the mountain range, it is easy to take a wrong turn into No Response Canyon!
Getting lost here may delay your journey for weeks!





#### INDIANA UNIVERSITY ONLINE

## Final Leg - Data Trail



Once arriving at Compile Oasis, take a moment to gather your strength and ensure you have all that you need for the journey ahead.



## Review Forest

The treeline of Review Forest is a welcome sight after the long journey. You have just to cross the small forest to reach Report Pointe! They say that the trees in this forest may have uplifted roots that might slow you down. Watch your step.





INDIANA UNIVERSITY ONLINE

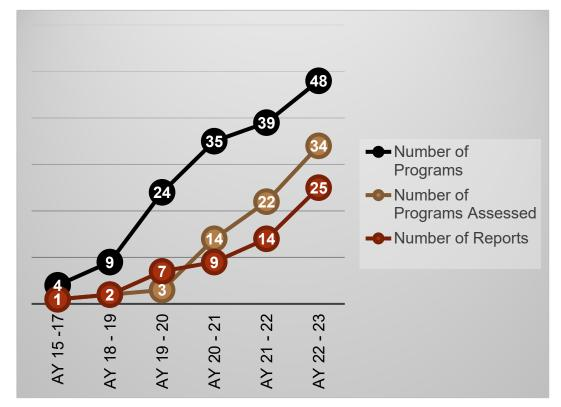
## Collaborative Program Assessment Growth

**⇒** 25%

In Academic Years 2015 – 2017



In AY 2022 - 2023





## Your Turn

• How is our process similar/different to program assessment processes at your institution?

• What is the best advice you have received about program assessment?

Participant Interaction Q&A



#### INDIANA UNIVERSITY ONLINE

## Further Questions? Please Contact:

Kristoffer Rees, Ph.D.
Senior Assessment Manager
Office of Collaborative Academic Programs
kmrees@iu.edu

Allison K. Chatterjee, Ph.D.

Senior Assessment Manager
Office of Collaborative Academic Programs
akchatte@iu.edu



