

Flexible and High-Quality Course Design


Design and Implementation of Flexible Course Designs



USF Digital Learning Video



ABOUT US



Stephanie James
Learning Design Manager, Digital Learning

Caylen Holmes
Learning Designer, Digital Learning



Session Overview

Objectives

- Identify examples of flexible course designs that maintain quality in online course developments.
- Share examples of flexible course design that maintains quality in online course developments
- O3 Apply shareable course design strategies in their own institutions

ABOUT DIGITAL LEARNING



LEARNING DESIGN

Partner with faculty to develop fully high-quality online courses and programs.



INED STUDIOS

Partner with faculty to develop custom video packages for online courses and broader USF.



TRAINING & SUPPORT



Partner with faculty to support and assist with online course technology and delivery before and after development.

MULTIMEDIA DESIGN



Partner with faculty to develop graphics, interactive assets, and animations.



USF Digital Learning Process











PRE-DESIGN

CURRICULUM
DESIGN &
MEDIA PLANNING

PROTOTYPE

MEDIA DESIGN

REVIEW, CLOSE-OUT, REVISION




Flexible Courses

What are they?

- Can be used by multiple instructors
- Maintains quality designation
- Allows for flexibility of some content
- Allows for increased instructor presence
- Includes instructions on how to update

Let's Hear From You

Feedback Poll





Do you need flexibility in course designs?



Yes, we have experienced this need



I have not experienced it yet but have heard of this need



Not yet, but I am excited to learn more!

Why Flexibility?

Fostering a Culture of Quality





Establishing relationships with instructors that increases quality design





Providing customized solutions for a variety of educational needs



Quality designs that are maintainable and effective





Designs that maintain quality standards

Example 1: Instructor Guidelines

Course: Childrens Literature



Example 2: Alternative Modules

Course: Race & Ethnicity



Example 3: Customized vs. Shareable

Course: Microeconomics




Example 4: Setting Up Your Course Guidelines

Course: Social Work



Course Prep Checklist

	Sample Course Prep Checklist
Course	e Set-Up
	Publish Course
	Ensure all modules are published
	Check Course Start Date
	Create discussion groups
	Add TAs to course
Instru	ctor Information
	Update name, contact info, and office hours on the homepage
	Update instructor intro video
	Update Meet Your Instructor Page
Gettin	g Started
	Upload current syllabus
	Update course schedule page
	Create course welcome announcement
	Update first day attendance assignment



Discussion



QUESTIONS?



SCAN ME



MEET OUR TEAM

Get to know our team of experts



SEE OUR WORK

View a portfolio of our work