The Thrill of the Hunt: Find and Evaluate OER to Personalize and Differentiate





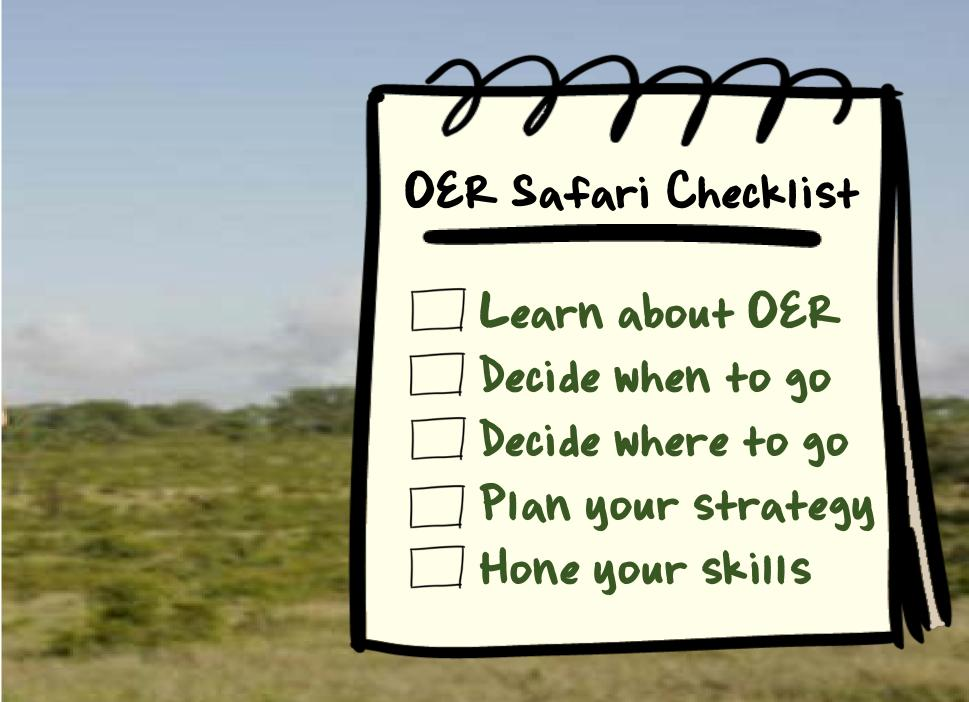







The Thrill of the Hunt: Find and Evaluate OER to Personalize and Differentiate







What Types of Materials Might We Find?

Courses
Textbooks
Modules
Iesson plans
Playlists
Assignments
Quizzes
Activities



Videos
Games
Simulations
Diagrams & Maps
Audio clips
News articles,
Journal articles
and more.



The 5 R's of Openness

REUSE

The right to use the content in a variety of ways.

REDISTRIBUTE,

The right to share copies of the original content, your revisions or your remixes with others.

RETAIN

The right to make, own, and control copies of the content.


REVISE

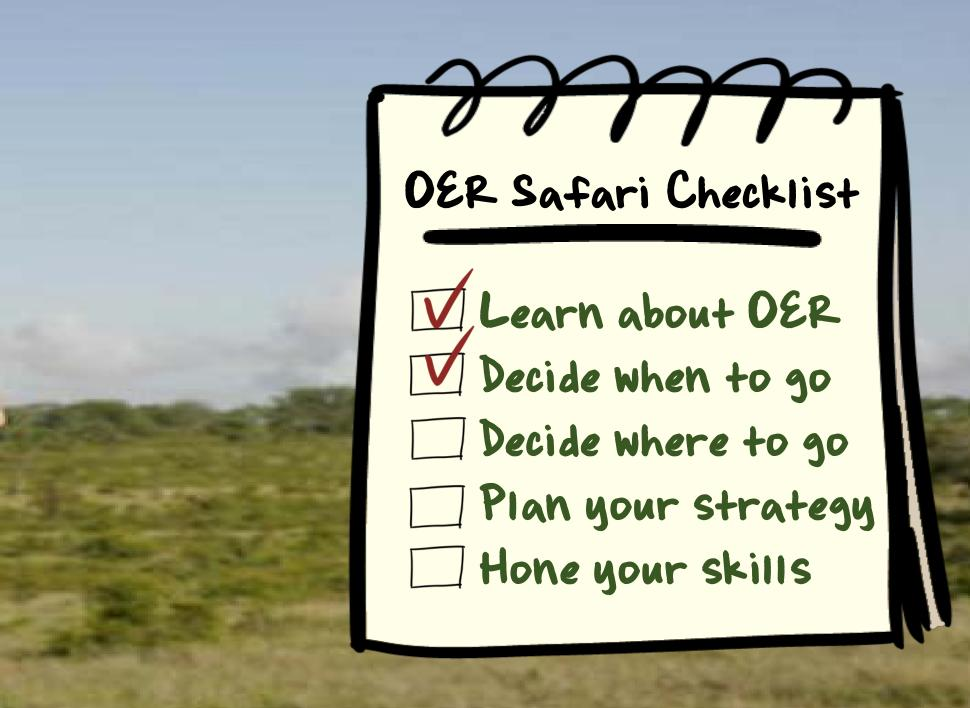
The right to adapt, adjust modify or alter the content itself.

REMIX


The right to combine original or revised content with other open content to create something new.











Repositories
Where content is
Stored locally

MITOPENCOURSEWARE MASSACHUSETTS INSTITUTE OF TECHNOLOGY

BIG HISTORY PROJECT



















Carnegie Mellon University











Repositories of
Government
Docs and specific
discipline
collections or
content types







DIGITAL PUBLIC LIBRARY
OF AMERICA



























Trip #3

Portal Repositories: These repositories include general repositories hosting or linking to learning resources from a wide variety of subject areas





OPEN COURSE LIBRARY



*Open*DOAR



















download.remix.teach



The best free cultural & educational media on the web





Multimedia Educational Resource for Learning and Online Teaching



Digital Commons Network™

Open Access. Powered by Scholars. Published by Universities.®



LARRY FERLAZZO'S WEBSITES OF THE DAY...





Plan your strategy

Hone your skills

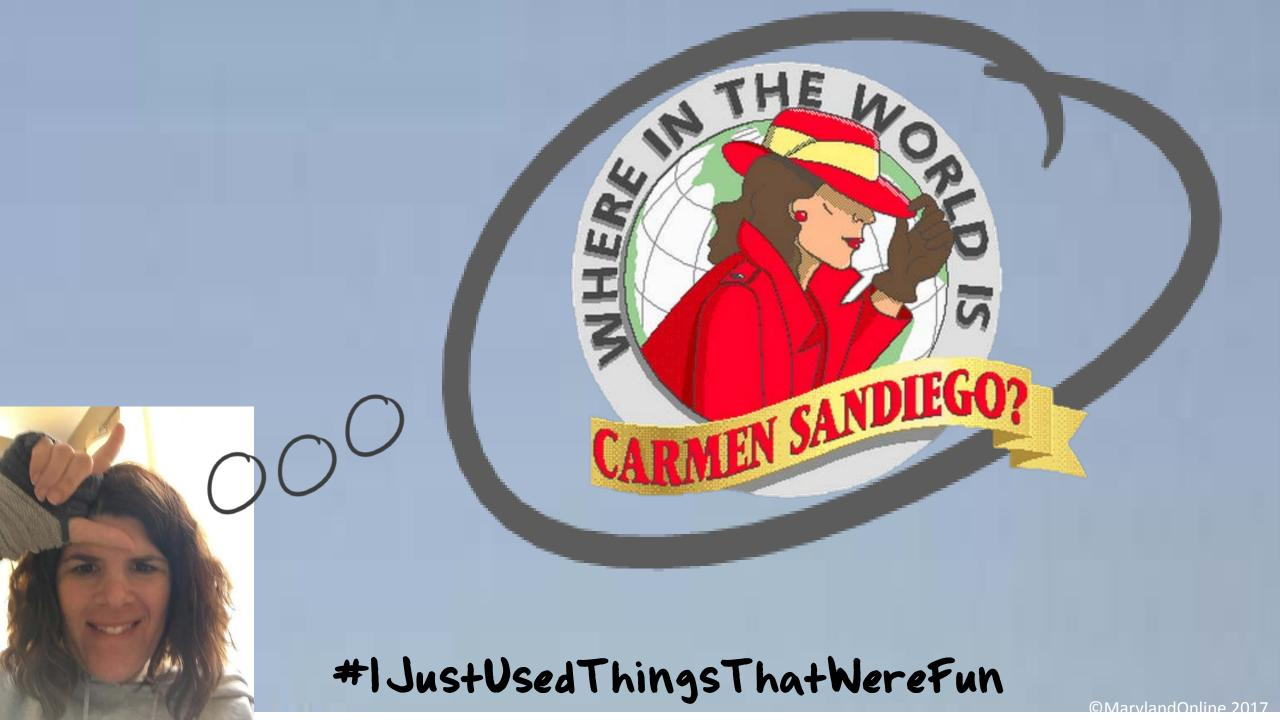


Will it provide my students with a means through which to master the learning objectives of my course?










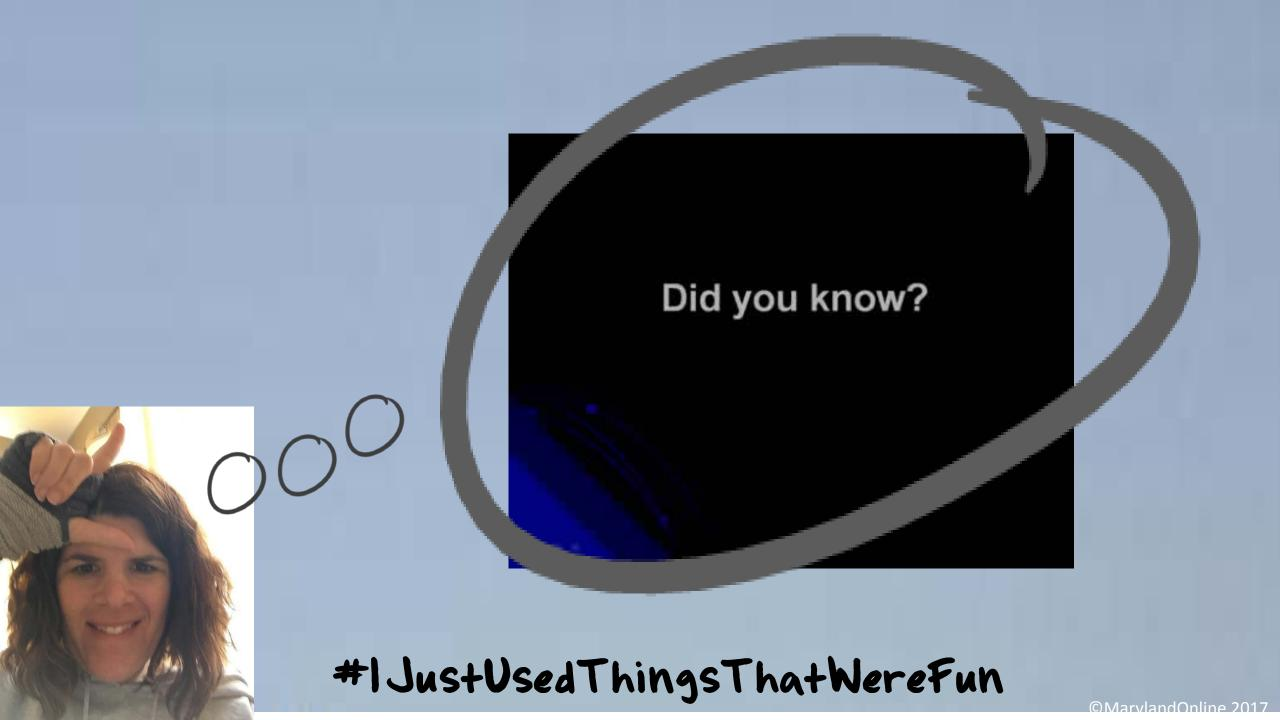


#1JustUsedThingsThatWereFun





#1JustUsedThingsThatWereFun





- Physical Education (Grade 8)
- Course Objectives (2.1):
- 1. Explain the negative impacts of bullying.
- 2. Summarize ways to prevent and respond to bullying.
- Module Level Objectives (2.2):
- 1. Identify five different types of mental and emotional impacts bullying can have.
- 2. Identify at least two actions people can take to prevent bullying.
- 3. Identify at least two actions people can take to respond to bullying.

Assignments: (Instructional Materials):

- 1. Watch the Stop Bullying: Speak Up Special video. (4.1)
- 2. Read the <u>School Bullying Outbreak</u> Infographic. (4.1)

Graded Assignments (Learning Activities, Tools, and Assessments):

- 1. Complete the <u>Student Guide to "Speak Up"</u> worksheet. (5.1, 3.1)
- 2. Post to a discussion forum that asks questions about the impacts of bullying and how it can be prevented and responded to. (5.1, 6.1, 3.1).
- 3. Use Glogster to create an anti-bullying poster. (6.1, 3.1)





Will it provide my students with a means through which to master the learning objectives of my course?

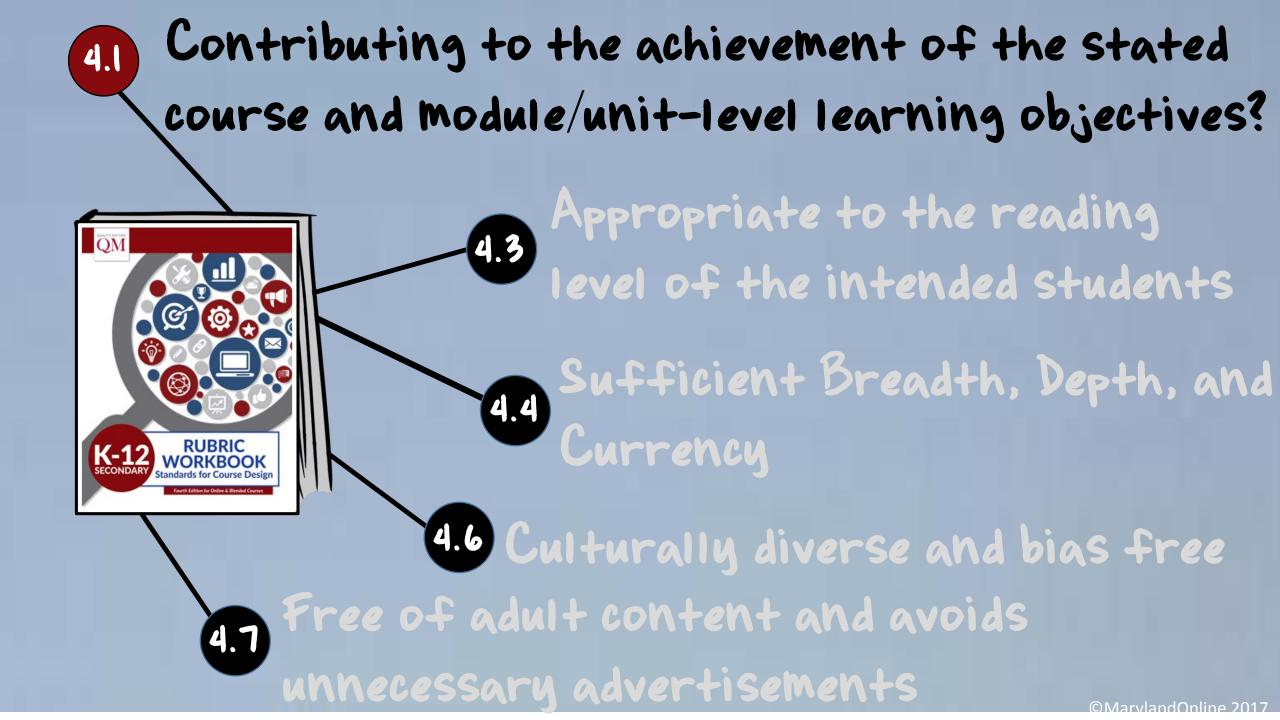




OER Safari Checklist

- V Learn about OER
- V Decide when to go
- V Decide where to go
- V Plan your strategy
- Hone your skills

Contributing to the achievement of the stated course and module/unit-level learning objectives? Appropriate to the reading level of the intended students Sufficient Breadth, Depth, and Currency 4.6 Culturally diverse and bias free Free of adult content and avoids unnecessary advertisements



4.1

Contributing to the achievement of the stated course and module/unit-level learning objectives?



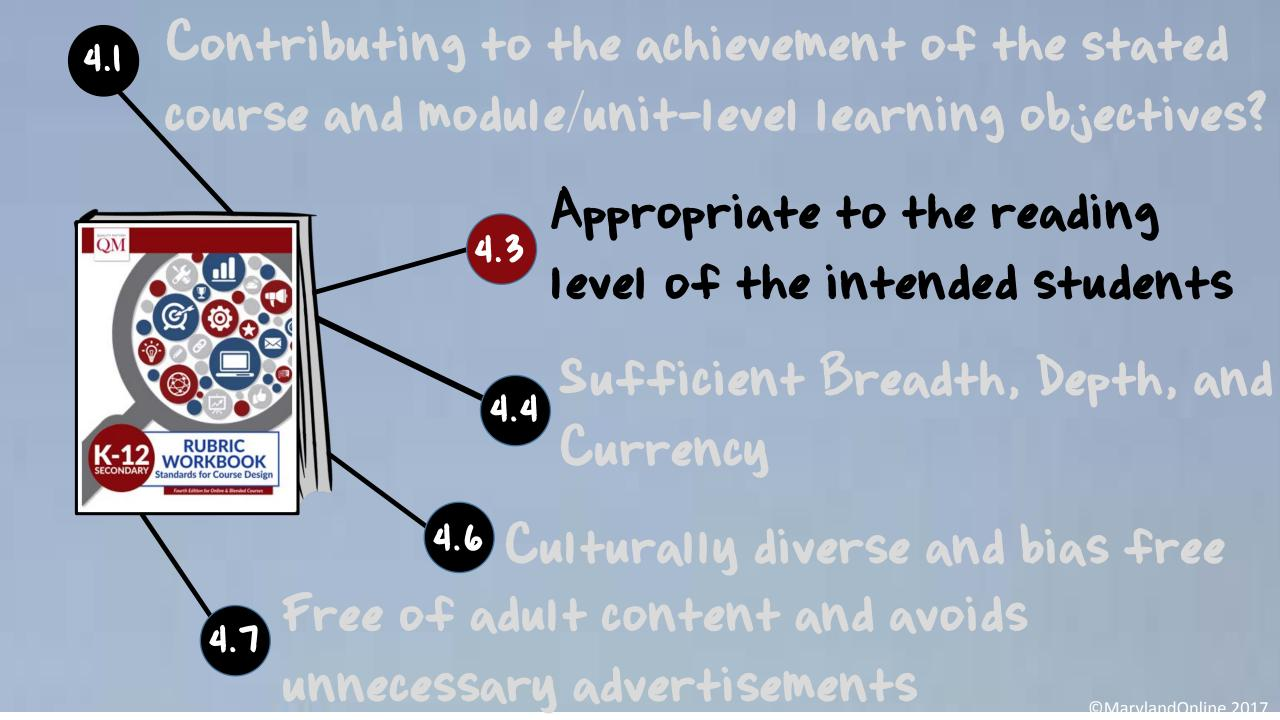
Physical Education (Grade 8)

Course Objectives (2.1):

- 1. Explain the negative impacts of bullying.
- 2. Summarize ways to prevent and respond to bullying.

Module Level Objectives (2.2):

- Identify five different types of mental and emotional impacts bullying can have.
- 2. Identify at least two actions people can take to prevent bullying.
- 3. Identify at least two actions people can take to respond to bullying.



Appropriate to the reading level of the intended students



- Qualitative Evaluation
- Quantitative Evaluation
- Matching Reader to text and task

Appropriate to the reading level of the intended students



- Posted on December 16, 2014



TEXILE 770L 910L 1050L 1250L Log in to post a comment

Pasting the text into a generator such as the one located at http://www.readabilityformulas.com/free-readability-formula-tests.php gives us the following result:

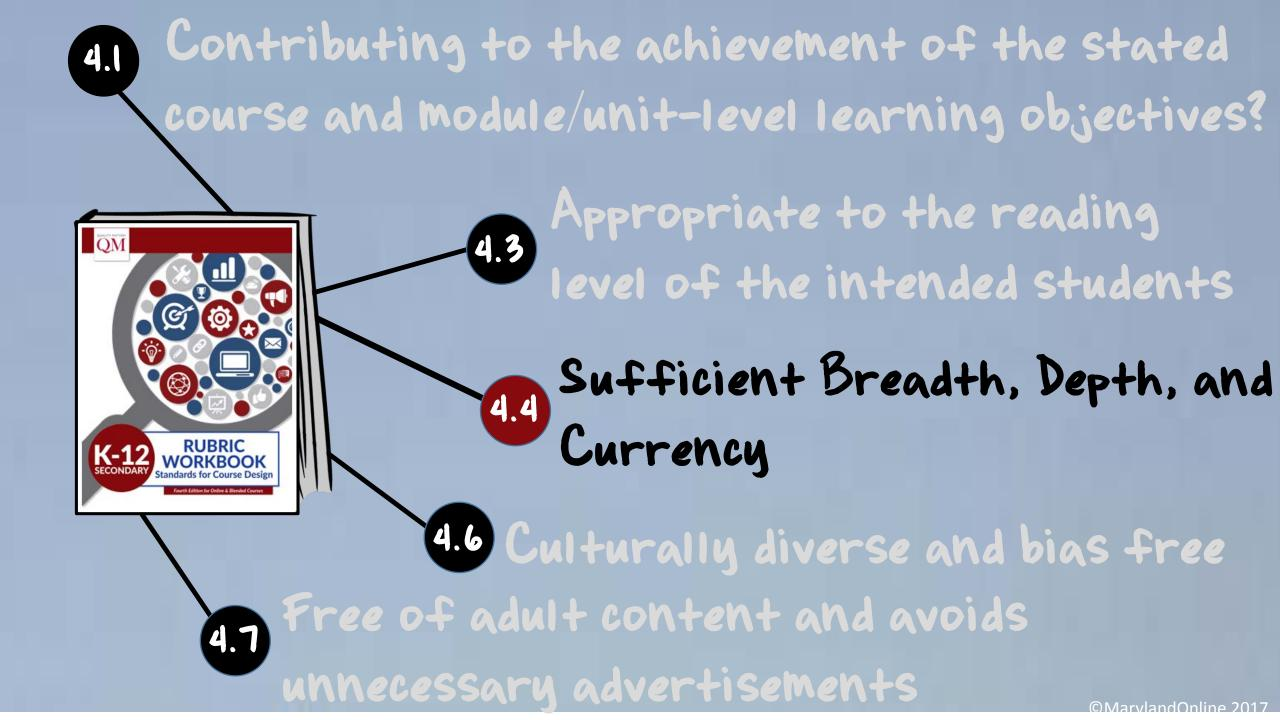
Readability Consensus

Based on 8 readability formulas, we have scored your text:

Grade Level: 7

Reading Level: fairly easy to read.

Reader's Age: 11-13 yrs. old (Sixth and Seventh graders)



4.4 Sufficient Breadth, Depth, and Currency







BREADTH

4.4 Sufficient Breadth, Depth, and Currency







4.4 Sufficient Breadth, Depth, and Currency



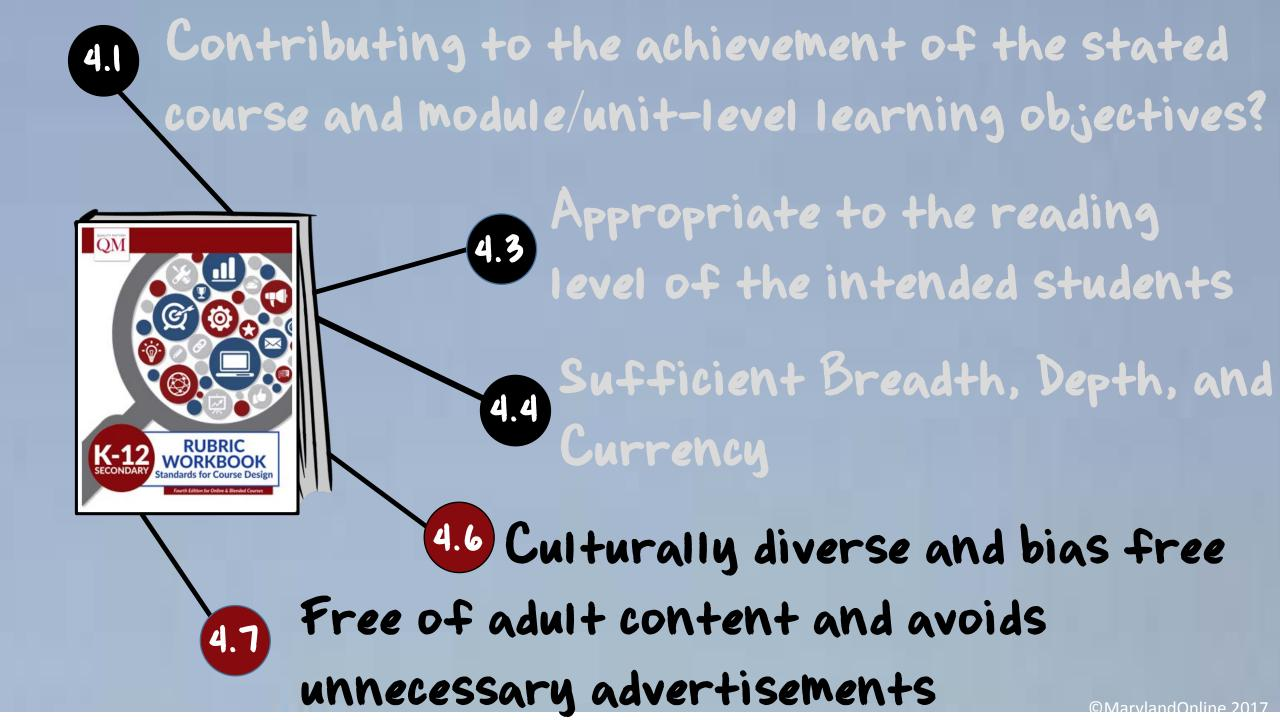
Critical thinking challenge: What reasoning did the app's co-founder use to avoid accepting responsibility for the abusive way his app was used?

- Posted on December 16, 2014



TEXILE 770L 910L 1050L 1250L

Log in to post a comment



4.4 Culturally Diverse and Bias Free




4.4 Culturally Diverse and Bias Free




4.7 Free of adult content and avoids unnecessary advertisements

Contributing to the achievement of the stated course and module/unit-level learning objectives? Appropriate to the reading level of the intended students Sufficient Breadth, Depth, and Currency 4.6 Culturally diverse and bias free Free of adult content and avoids unnecessary advertisements


4.2 Is the intended use of this material clear to students?





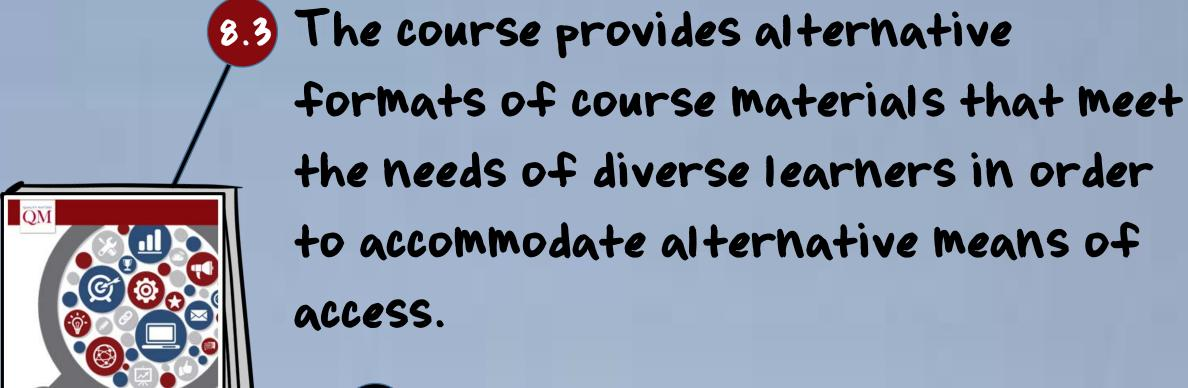


4.5 Cite your source!



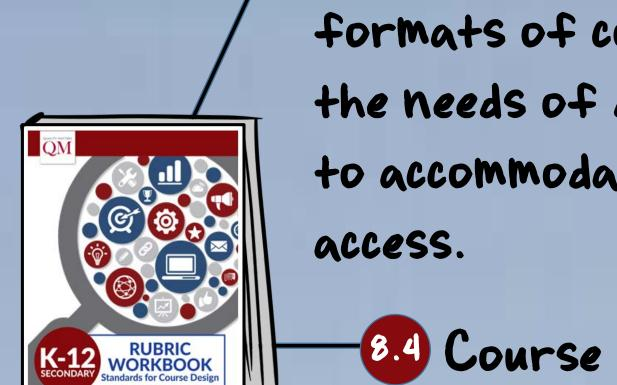






2.4 Course design facilitates readability.


8.5 Course multimedia facilitates ease of use.



formats of course materials that meet the needs of diverse learners in order to accommodate alternative means of access.

8.4 Course design facilitates readability.

8.5 Course multimedia facilitates ease of use.



formats of course materials that meet the needs of diverse learners in order to accommodate alternative means of access.

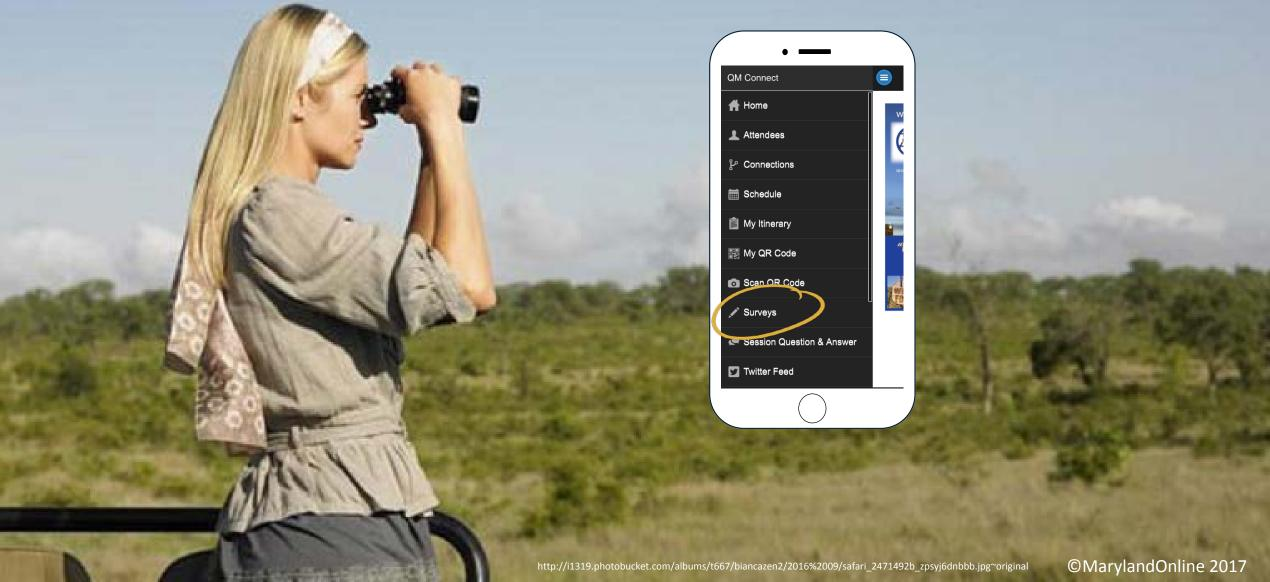
Course design facilitates readability.

Course multimedia facilitates ease of use.



- V Learn about OER
- V Decide when to go
- V Decide where to go
- V Plan your strategy
- V Hone your skills

The Thrill of the Hunt: Find and Evaluate OER to Personalize and Differentiate



The Thrill of the Hunt: Find and Evaluate OER to Personalize and Differentiate

