### How to Create Web Cam Videos to Communicate Effectively in an Online Course



**Justin Harding** 



**Tracy Smith** 

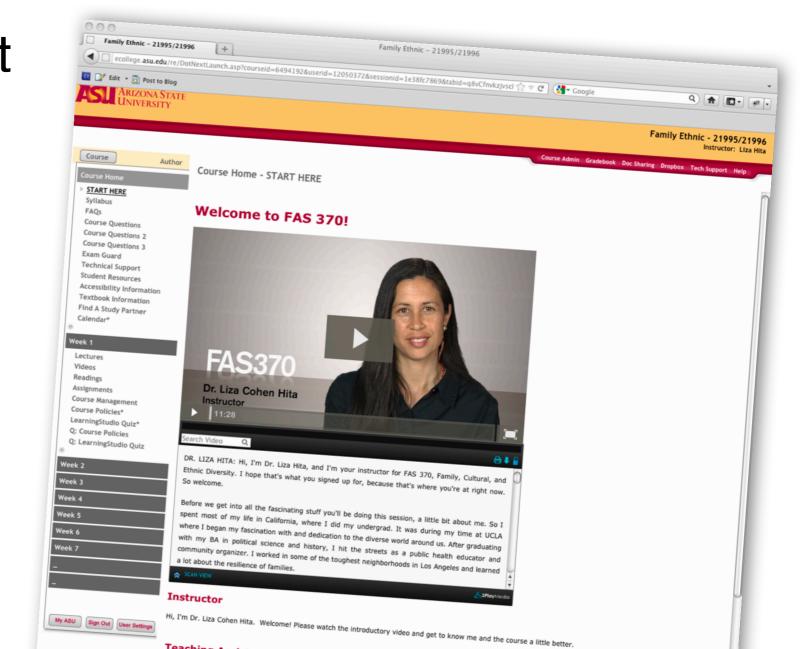


## Today's Goals: 25 minutes

- Examine various usages of web cam video
- List best practices for recording videos
- Examine YouTube web cam recorder
- Synthesize QM standards and video

# Overview: Why Desktop Video

- Video is the best way to delivery rich media content to your course
- Personalized
- Quick



## Sample Video

Weekly Overviews

Video Not Available in PDF format

## Sample Video

Questions...answered!

Video Not Available in PDF format

### Other Uses

- Extensive Info (e.g. special assignments)
- Create your own reason.
   "Necessity is the mother of invention."
  - Plato




#### PART I:

## **Best Practices for Making Desktop Video**



### Level Camera Shot

Level with head/shoulders



## Framing Shots

Use the traditional statue bust



"Bust of a Man"

## Framing Example



from ASU101 with Dr. Phil Regier

## Lighting

- Light in front of you, not behind you
- Camera light level will auto-adjust



### Audio

- Within 24" of microphone
- Closer is usually better



Photo by <u>Audio-TechnicaUK</u>, available under a Creative Commons Attribution license. <u>http://www.flickr.com/photos/audio-technica/4786626368/</u>

## Lights, Camera, Action!

#### Recap:

- Camera level with head/shoulders
- Frame for statue bust shot
- Lighting in front of you
- Camera/mic within (24") 2 feet (audio)

## PART II: YouTube Recording




## Recording Checklist

- Computer with built in or USB camera/mic
- Internet Connection
- Free YouTube account



## Why YouTube?

- "Free" hosting and serving
- Browser based recorder (no applications)
- **Closed Captioning**



### Record a Short Video

Use best practices You Tube Q Upload This account is managed by asu.edu Learn more We'll send you an email once your video is processed and ready to be watched Got it I don't want this X Create videos Photo slideshow Create Google+ Hangouts On Air Select files to upload Broadcast Or drag and drop video files Video editor **Help and Suggestions** · Uploading Instructions Troubleshooting · Mobile Uploads Want to upload videos longer than 15 minutes? Increase your limit. You can upload multiple files at once. Learn how You must own the copyright or have the necessary rights for any content you upload. Learn more

## PART III: QM Standards and Video



### QM Standards

- Standard 1.7 The self-introduction by the instructor is appropriate and available online.
- A video is a great way to present a selfintroduction by an instructor.

"The one thing Professor Mike does that I think should be mandatory for all teachers is the introductory video. He presents a video with his credentials and sets the tone from the very beginning. Totally awesome way to connect in this online format." - ASU Online Student

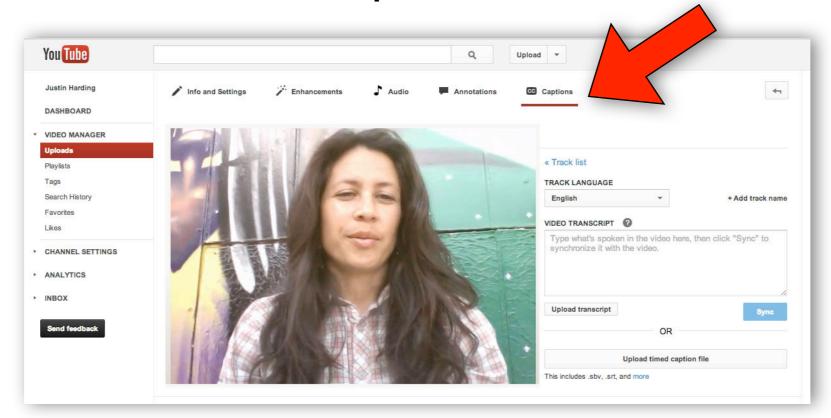
### QM Standards

- Standard 4.1 The instructional materials contribute to the achievement of the stated course and module/unit learning objectives.
- Videos, such as recorded lectures, are a great way to introduce learning materials or clarify common questions.

"Also, I LOVED how the instructor talked to us like a real class in her videos. I never felt like I was just some random face in oblivion. THAT made it awesome." - ASU Online Student

### QM Standards

- Standard 8.2 The course contains equivalent alternatives to auditory and visual content.
- YouTube provides a captioning system to provide closed captions for videos.



### REVIEW

## Today's Goals:

- Examine various usages of web cam video
- List best practices for recording videos
- Examine YouTube web cam recorder
- Synthesize QM standards and video

#### **Contact Us**









tracy.s@asu.edu

### Review this Workshop

Your anonymous input is appreciated.

## links.asu.edu/rpnbf

Respondents will be emailed presentation slides

